





ACT Building Lic: 2012767



Design 280 Exterior View 1





Design 280 Exterior View 2










Design 280 Aerial View













Dimensional Floorplan



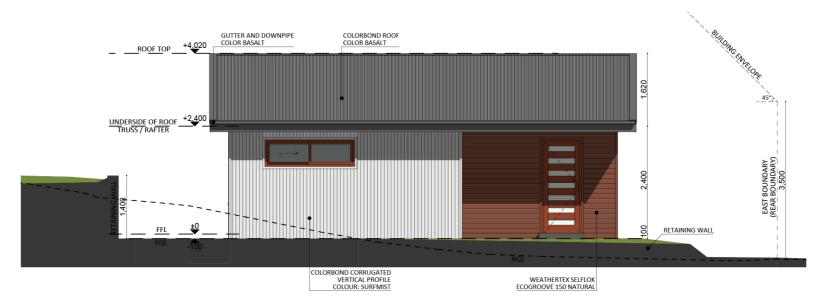


Furniture Floorplan

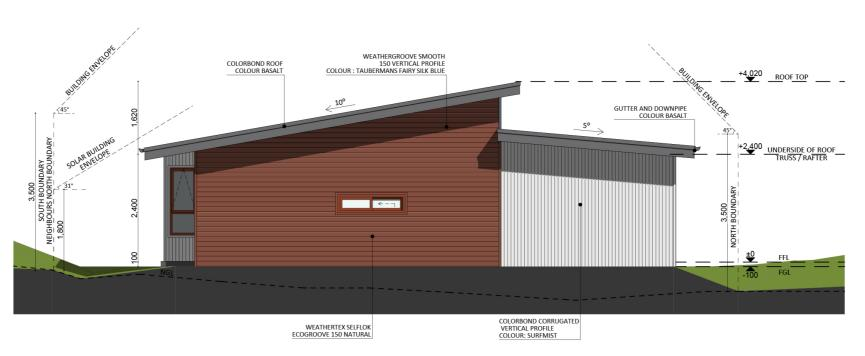




An elevation is the height of the structure from ground level to the height of the roof.



SOUTH ELEVATION



EAST ELEVATION



Design 280

An elevation is the height of the structure from ground level to the height of the roof.



NORTH ELEVATION



WEST ELEVATION





canberragrannyflatbuilders.com.au









MASTER BUILDERS ACT Building Lic: 2012767