





CANBERRA GRANNY FLAT BUILDERS



GRANNY FLAT BUILDERS

Exterior View 1



GRANNY FLAT BUILDERS

Exterior View 2



CANBERRA GRANNY FLAT BUILDERS

Exterior View 3 - Twilight



CANBERRA GRANNY FLAT BUILDERS

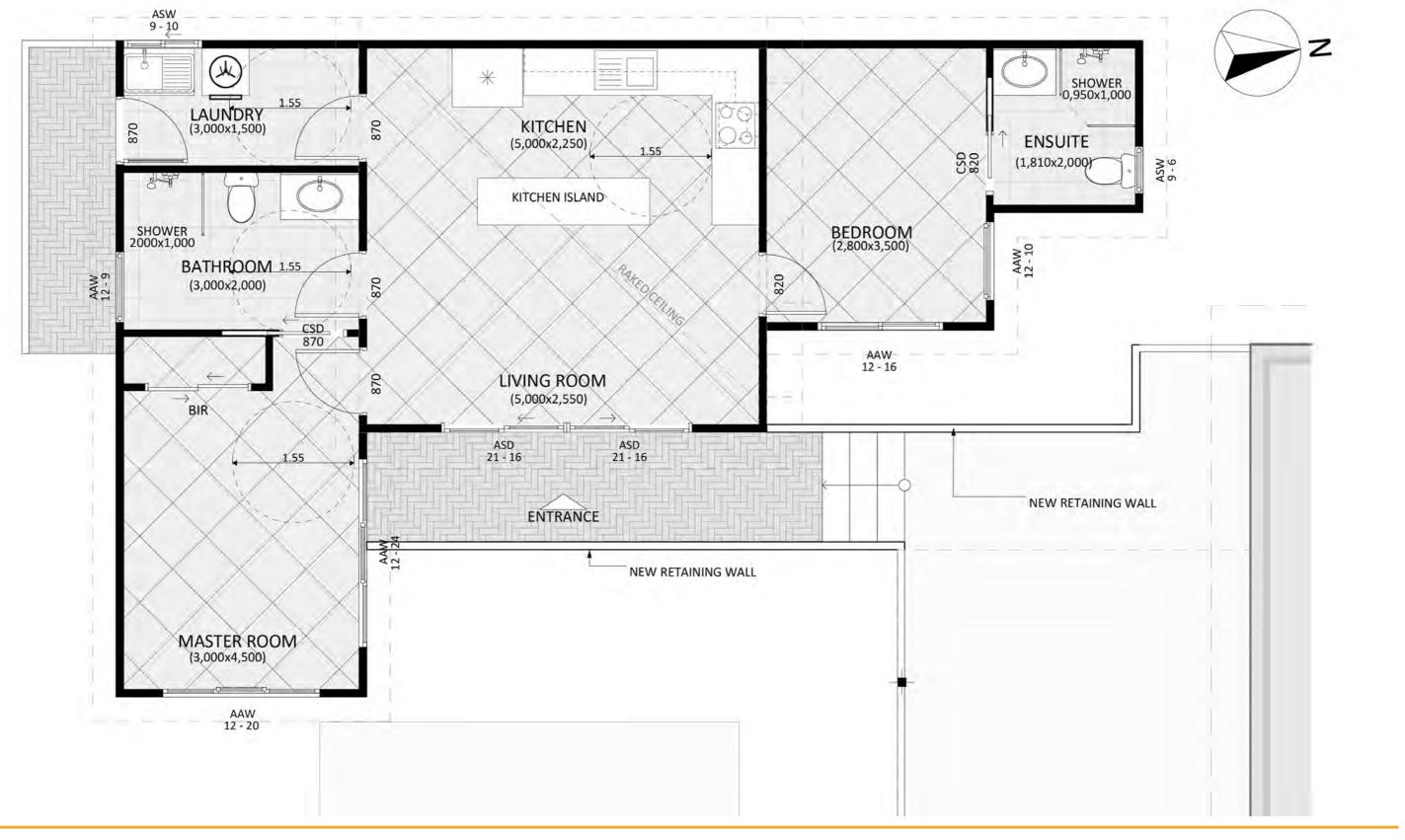
Aerial View



CANBERRA GRANNY FLAT BUILDERS

Exterior Design

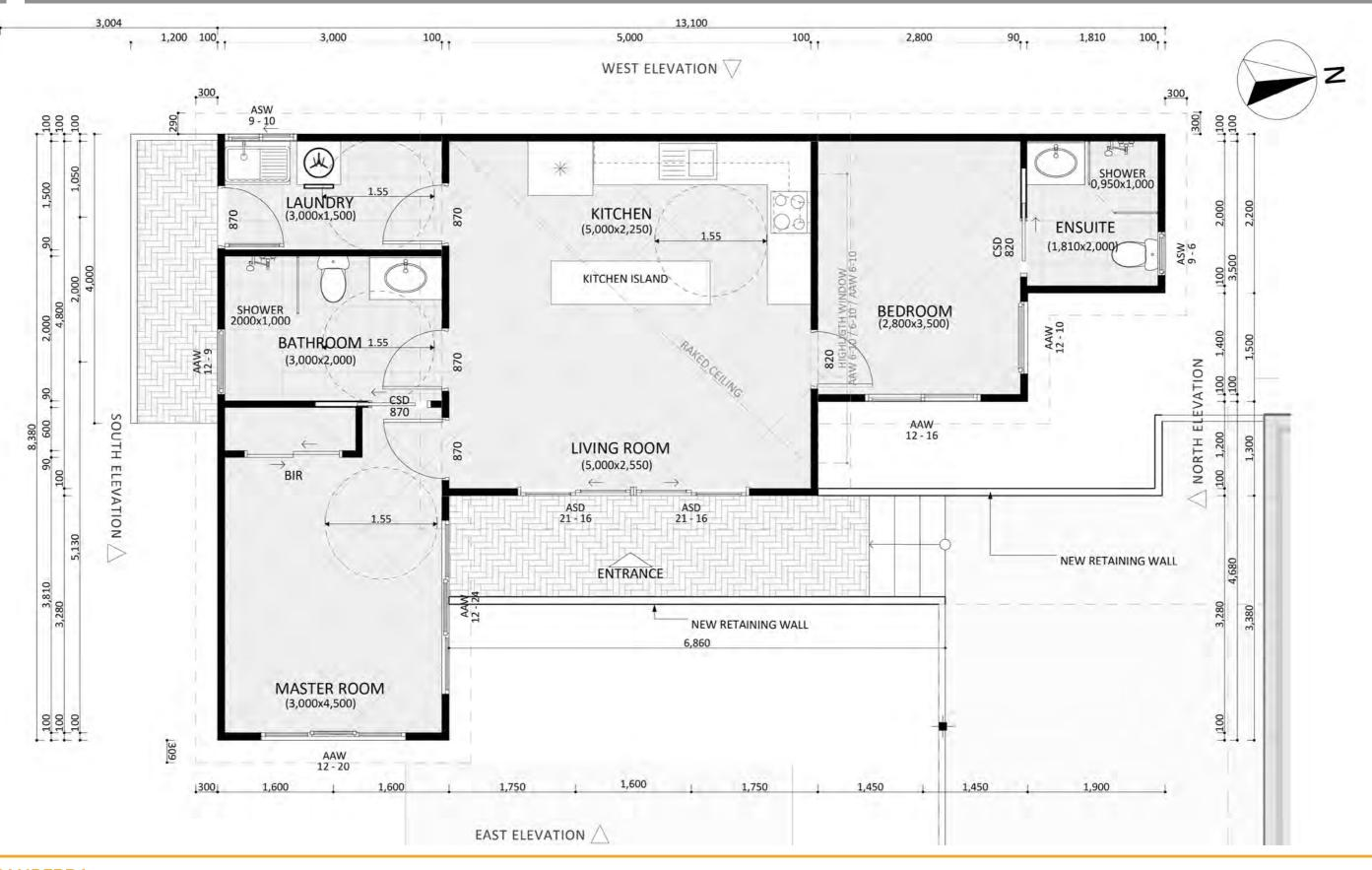




CANBERRA GRANNY FLAT BUILDERS

Floorplan

Dimensional Floorplan



CANBERRA GRANNY FLAT BUILDERS





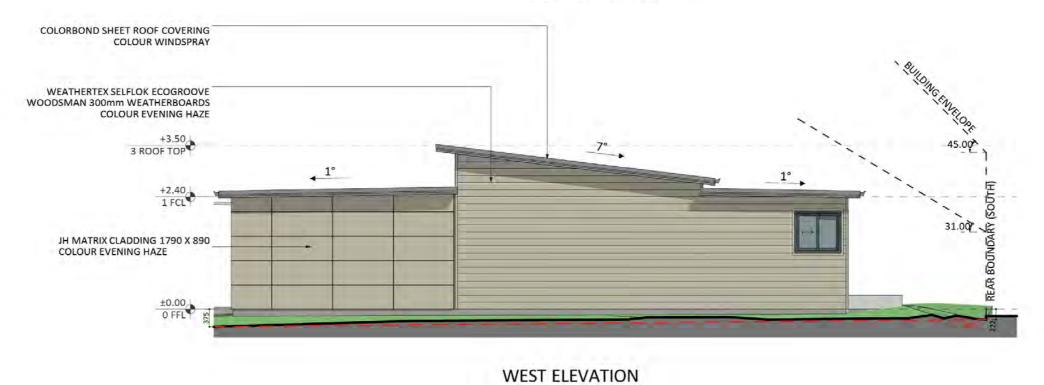
CANBERRA GRANNY FLAT BUILDERS

Furniture Floorplan

An elevation is the height of the structure from ground level to the height of the roof.



EAST ELEVATION



CANBERRA GRANNY FLAT BUILDERS

Disclaimer: based on the alternative roof designs and roof covering that you may select and the profile of your block, these elevations are subject to potential change.

Elevations 1

COLORBOND SHEET ROOF COVERING

WEATHERTEX SELFLOK ECOGROOVE WOODSMAN -300mm WEATHERBOARDS

JH MATRIX CLADDING 1790 X 890

WINDOW/DOOR FRAMES

An elevation is the height of the structure from ground level to the height of the roof.



NORTH ELEVATION



SOUTH ELEVATION

CANBERRA GRANNY FLAT BUILDERS

Disclaimer: based on the alternative roof designs and roof covering that you may select and the profile of your block, these elevations are subject to potential change.





canberragrannyflatbuilders.com.au

∑ info@cgfb.com.au

\$1300 979 658

